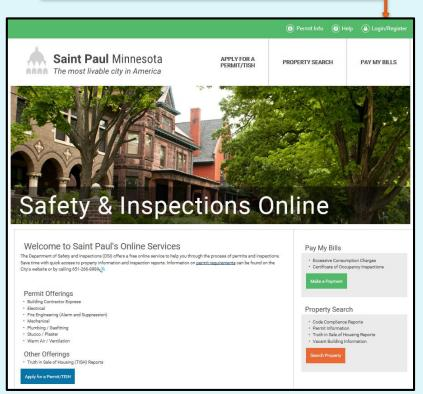
Apply for a Permit

Permits available for online application:

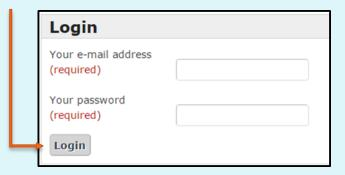
Building Express Permits
Electrical Permits
Fire Engineering (Sprinkler) Permit
Mechanical Permits
Plumbing Permits
Stucco / Plaster Permits
Warm Air / Ventilation Permits

To apply for a permit login to the Safety and Inspections Online Portal by selecting
 Login/Register





• Enter your email address and password, and select **Login** to login to the online permits portal

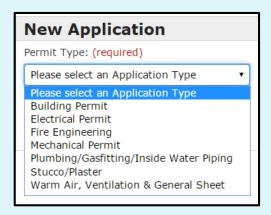


• Select the **Apply for a Permit** button located below the Safety & Inspections Online Banner, and above your Personal Information section on the right of the screen

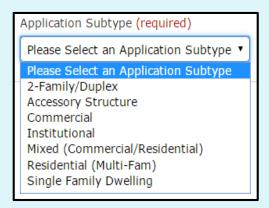




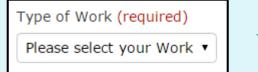
• Select the **Permit Type** from the drop-down options



 Once the permit type is selected, the Permit Sub-type drop-down will be available – select the Subtype



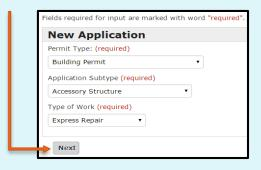
• Once the permit Sub-type is selected, the Type of work will also appear. Select the **Type of Work**



7



Once all required fields are selected, select Next



- Enter the permit property address, and select **Search for Address**
 - **Street Type, Direction, Unit/Apt. #, and Postal Code, are not required but will narrow your search results

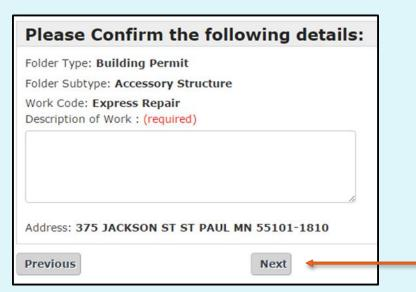


Select the property address





Confirm the permit details and add a Description of Work, select Next

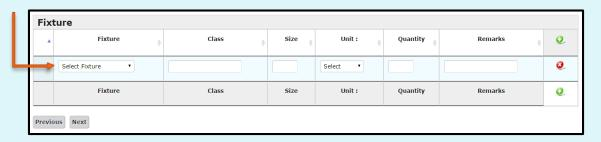


• Enter the property owner information, within the **Additional Information** section





- **Fill In** and/or **Select** the correct information fields located below the owner information. These fields will vary depending on the permit type chosen.
- If applicable select a **Fixture** from the drop-down options and insert the class, size, quantity, and remarks.
 - **To add or remove a fixture, select the green plus . , or red X located on the right side of the Fixtures section)



- If your permit needs to be reviewed, you will receive the below message giving the permit number. Once the permit has been reviewed by the inspector, you will receive an email stating the permit has either been approved to pay, or is in need of additional information.
- Select Back to Personal Information Page to review permit status, or to apply for additional permits





• If no review is necessary, you will be directed to the permit overview; review permit fees

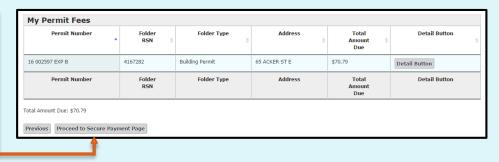


- You can choose to pay permit fees now or later
 - -paying now will allow your permit to be Issued
 - -paying later will set the permit status to **Approved to Pay** and can be accessed in the **Pay My Bills** section
- To pay fees and issue the permit, select Pay Fees





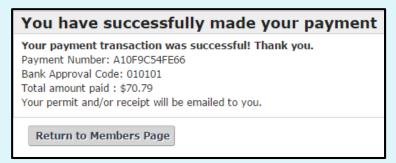
View total amount due and select Proceed to Secure Payment Page



You will be directed to PayPal to make your secured payment



Once the payment has been processed, you will be brought to a confirmation page stating that
you have successfully made your payment. You may print or save this information for your
records.



• Your permit will be emailed to you and will also be viewable/printable from your **My Permits** section of the online portal.

Permits available for online application

Several DSI permits are available for online application for licensed contractors through the City of Saint Paul's Online Services: online.stpaul.gov

Permit Type	Application Subtype	Type of Work
Building	 2-Family Duplex Accessory Structure Institutional Residential (Multi-Family) Commercial Mixed (Commercial/Residential) Single Family Dwelling 	Express Repair
Stucco	Stucco/Plaster	Commercial NewCommercial Repair/AlterResidential NewResidential Repair/Alter
Electrical	ElectricalUnit Table OnlyService and CircuitsSaver Switch OnlySmoke Detector Only	Commercial NewCommercial Repair/AlterResidential NewResidential Repair/Alter
Fire Engineering	Sprinkler/Standpipe PermitSpecial Extinguishing System	Existing Building - Alter SystemsExisting Building - New SystemsRepairNew Building
Plumbing	 Plumbing/Inside Water (AII) Gasfitting Only Sewer/Disposal Only 	 Commercial New Commercial Repair/Alter Commercial Replace Commercial Addition Residential New Residential Repair/Alter Residential Replace Residential Addition
Mechanical	 Oil Gas Other Fuels Solar Refrigeration Wood Stove Factory Built Fireplace Steam or Hot Water 	 Commercial New Commercial Repair/Alter Commercial Replace Residential New Residential Repair/Alter Residential Replace
Warm Air (No Duplexes)	General Sheet MetalWarm Air and VentilationVentilation OnlyWarm Air Only	 Commercial New Commercial Repair/Alter Commercial Replace Residential New Residential Repair/Alter Residential Replace

